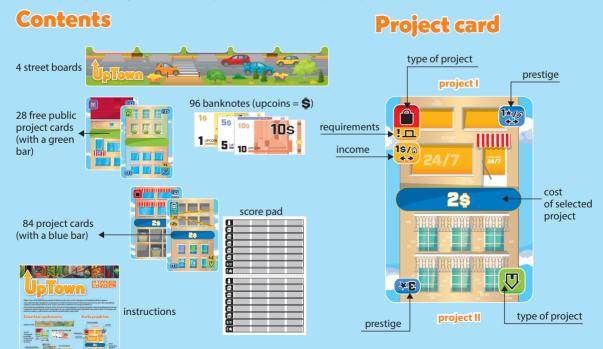


Your new city is thriving. Buildings are rising, and the streets are coming to life.

As representatives of the largest developers in the city, you are taking part in an unusual competition. Whoever designs the best, most prestigious street will receive a contract to develop an entire suburb.

Play project cards, build houses, office buildings, and retail centers. The game rules let you cleverly acquire opponents' projects and play cards on your rivals' buildings. Determine whether your neighbors will be your allies or your opponents.

Keep an eye on your budget, and the streets you build will soon earn you a tidy profit!





Separate the public project cards from the others and stack them into a **public deck** in the center of the table. These cards cost zero.

Shuffle the remaining project cards and deal them all out evenly among the players. Place your received cards in a deck in front of you - they are your individual **player deck**. Don't look through your deck.

Take as many street boards as players, including the board with the symbol 2 and randomly deal one to each player.

Whoever receives the symbol **T** starts the game.

B

C

Π

Ε

Each player takes \$ 10 (in any desired denomination). This is each player's starting **account**.

Separate the remaining banknotes by denomination and place them within easy reach; they form the **bank**. You are ready to play!



Sequence of play

Players take turns in clockwise order, starting with whichever player has the street

project cards

board with the symbol

A **player turn** consists of doing two actions in this order:

1st action:

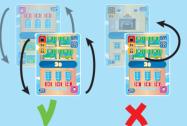
If your **player deck** does not currently have upcoins **\$** on it, take its top card for free. You can play it on a street site or discard it. You cannot turn a **project card** to its back side, but you can rotate it to choose one of its two projects.

or

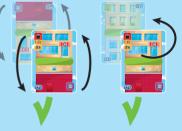
If your player deck has upcoins \$ on it, take them to your **account**. While there are upcoins \$ on your **player deck**, no one can buy a card from it.

2nd action:

Buy the top project card from your own **player deck** or from an **opponent's player deck**. If you buy it from your own deck, pay the card's cost in upcoins \$\$ to the bank. If you buy it from an opponent's deck, put the card's cost in upcoins \$\$ onto their player deck. While there are upcoins \$\$ on a player deck, no one can buy a card from it.



public project cards



or

Take the top project card for free from the **public pile**. You can turn it over to its other side, and you can rotate it.

After doing both actions, a player's turn ends, and the next player (to the left) starts their turn.

Play a card

Choose a site on your street and place a project card there, so that the card's top project is visible, and the bottom project is covered by your street board or a previously played card.

Some projects must be placed only as the ground floor (as the first card on a site) . , and some other projects must

be placed only on an upper floor (not as the first card)

If a site has been finished with a **roof** 🖾 , then no additional projects can be added there,

unless a card has the symbol $[] \checkmark []]$.

Earn income

When a site becomes finished with a **roof** , the site's owner immediately calculates the total income from **all** their street's sites (whether finished or not) and takes that many upcoins from the **bank**.

When a site becomes finished with a **gift** from another player 1, the income goes to the site owner, not the giver. If your total income is 0, or negative, then you simply take no upcoins **\$** from the **bank**.



Α

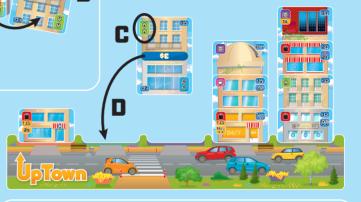
Mario starts the game. There are no upcoins 🗳 on his **player deck**. So he takes the top card and may discard or play it.

Mario decides to play the card (A).

Since this is his **1st action**, taking the card is free, and he does not pay the \$ 3 indicated on the card (B).

2 The card's 2 projects are an office and an apartment; Mario decides to rotate it to be an apartment (C).

He decides to play it on his street's second site (**D**).



Now Mario does his 2nd action.

3

His choices are: buy the top card from his own player deck (E) or from his opponent's player deck (F) or take the top card for free from the public pile (G).

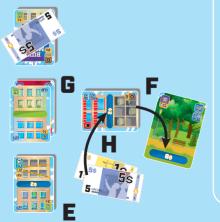
Mario decides to buy the card from his opponent's player deck (**F**).

He takes \$6 from his account and puts it onto his opponent's player deck (H).

Mario's street has only one empty site. The card he bought must be placed first on a site , o he must place it on this last empty

site. This card also finishes the site 🔛 , so Mario earns income from all his sites.









Game end

When any player deck becomes empty, or all 5 sites of any street are all finished 1, that triggers the final round. Complete the current round (i.e. player turns continue until the end of the turn of the last player, sitting to the right of the starting player), and then the game is over.

Scoring

After the game ends, sum the prestige points (\bigstar) for all projects on your street. Add 1 prestige point for every \$3 in your **account**.

You can write your scores on the included score pad.

The score sheet has these lines:

- players' names or initials
- prestige points ★ from sites 1-5 _____
- prestige points * from remaining upcoins *
- total scores. –

Whoever has the most prestige points (\bigstar) wins.

In case of a tie for high score, the tied player with the tallest building wins. If there is still a tie, they enjoy a shared victory.

\$/3

Σ×







INCOME



Each time any site on your street is finished, you gain or lose the indicated number of upcoins \$.



Each time any site on your street is finished, you gain or lose \$1 for each floor **below** this card.



Each time **any site** on your street is finished, you gain **\$**1 for each project of the indicated type **on this site**.



Each time **any site** on your street is finished, you gain the indicated number of upcoins \$ for each project of the indicated type on vour whole street.



Each time **any site** on your street is finished, you gain **\$**1 **if** this card is on the ground floor.

PROJECT COST

If you buy the top card from your own **player deck**, pay its cost to the **bank**. If you buy the top card from an opponent's player deck, put the upcoins **S** onto their **player deck**.

REOUIREMENTS



Ground floor - this project must be built only as the first card on a site. (It must touch the street board.)



Upper floor - this project cannot be built as the first card on a site. (It must touch a previous card.)



This project **must be built on** top of a roof.



No gifts can be built on this site.

1\$/@

40



PROJECT TYPES

Office





Apartment



Coffee shop

Service

Hotel



Roof - finishes a site; the owner earns income from all their street's sites.



Gift - you can place this only on an opponent's site.



Double - some projects count as two offices / apartments / stores / coffee shops / service.



PRESTIGE



At the end of the game, gain or lose the indicated prestige ★.



At the end of the game, gain the indicated prestige (*) for each project of the indicated type at this site.



At the end of the game, gain the indicated prestige (★) for each project of the indicated type **on all your** sites



At the end of the game, gain 1 prestige (\bigstar) for each floor **below** this card.



At the end of the game, gain the indicated prestige (\bigstar) if this card is on the ground floor.



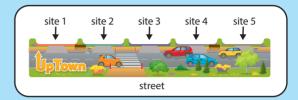
Goal

Gain the most prestige points (\bigstar) from projects on vour street.

Sequence of play

In clockwise order, starting with the player with the street

board with the symbol **T**, players take turns.



Player turns

If you buy a card from your own player deck, you pay the bank. If you buy a card from an opponent's player deck, you put the upcoins onto their deck. REMINDER: if a player deck has upcoins on it, no one can buy a card from it.

or

In your turn, do 2 actions in order:

1st action



If your **player deck** has no upcoins, take the top card for free. Discard it or place it on one of your street's sites.



If your **player deck** has upcoins, take them to your account.

Take and play the top card from

the public pile for free.

When you play a project

card there) or under the

change the positions of cards after playing them.

2nd action

Buy and play the top card from a player deck (vours or an opponent's).

or

When a site becomes finished with a **roof** 🖾 , the site's owner immediately earns income from all their sites (whether finished or not).

Game end

When any player deck becomes empty or all 5 sites on any street

become finished 🖾 , the final round is triggered. Finish the round,

so that the last player (sitting to the right of the start player) takes the last turn of the game.

Scorina

Score prestige points (details on pages 5 and 7). Whoever gains the most prestige wins.

